



Assessing the Current State of U.S. Energy **Equity Regulation and Legislation**

Nichole Hanus, Jay Barlow, **Andrew Satchwell, and Peter Cappers**

February 2023

This work was funded by the U.S. Department of Energy's Grid Modernization Laboratory Consortium.







Disclaimer

This document was prepared as an account of work sponsored by the United States Government. While this document is believed to contain correct information, neither the United States Government nor any agency thereof, nor The Regents of the University of California, nor any of their employees, makes any warranty, express or implied, or assumes any legal responsibility for the accuracy, completeness, or usefulness of any information, apparatus, product, or process disclosed, or represents that its use would not infringe privately owned rights. Reference herein to any specific commercial product, process, or service by its trade name, trademark, manufacturer, or otherwise, does not necessarily constitute or imply its endorsement, recommendation, or favoring by the United States Government or any agency thereof, or The Regents of the University of California. The views and opinions of authors expressed herein do not necessarily state or reflect those of the United States Government or any agency thereof, or The Regents of the University of California.

Ernest Orlando Lawrence Berkeley National Laboratory is an equal opportunity employer.

This report was prepared as an account of work sponsored by an agency of the United States Government. Neither the United States Government nor any agency thereof, nor Battelle Memorial Institute, nor any of their employees, makes any warranty, express or implied, or assumes any legal liability or responsibility for the accuracy, completeness, or usefulness of any information, apparatus, product, or process disclosed, or represents that its use would not infringe privately owned rights. Reference herein to any specific commercial product, process, or service by trade name, trademark, manufacturer, or otherwise does not necessarily constitute or imply its endorsement, recommendation, or favoring by the United States Government or any agency thereof, or Battelle Memorial Institute. The views and opinions of authors expressed herein do not necessarily state or reflect those of the United States Government or any agency thereof.

PACIFIC NORTHWEST NATIONAL LABORATORY operated by BATTELLE for the UNITED STATES DEPARTMENT OF ENERGY under Contract DE-AC05-76RL01830

Copyright Notice

This manuscript has been authored by an author at Lawrence Berkeley National Laboratory under Contract No. DE-AC02-05CH11231 with the U.S. Department of Energy. The U.S. Government retains, and the publisher, by accepting the article for publication, acknowledges, that the U.S. Government retains a non-exclusive, paid-up, irrevocable, worldwide license to publish or reproduce the published form of this manuscript, or allow others to do so, for U.S. Government purposes.

Report Outline

- I. Executive Summary
- II. Introduction
- III. Analytical Approach
- IV. Results
- V. Conclusions and Future Work
- VI. References
- VII. Appendix (additional details on database organization)

I. Executive Summary

Executive Summary

- Lawrence Berkeley National Laboratory (LBNL) and Pacific Northwest National Laboratory (PNNL) partnered with E9 Insight (E9) to develop a database of executive, legislative, and regulatory actions focusing on energy equity and directed at electricity and natural gas utilities.
- The resulting database contains 95 energy equity actions, which consist of documents (e.g., bills, dockets, and executive orders) identified through keyword searches to have association with energy equity. Multiple categories of information were collected along with each action (e.g., driver(s), regulatory focus, objective(s), outcome(s), and metric(s)).
- Based on our review, almost half of states (22 + DC) were taking some sort of action on energy equity (i.e., executive order, PUC activity, agency plan, or executive bill).
- We also explored what drivers led to what outcomes. Drivers were organized into legislative, regulatory, executive, and stakeholder-driven. There was no leading driver of energy equity actions, nor was there one overarching outcome actions were driving towards.
- We organized intended energy equity outcomes into four energy equity/justice tenets: recognition, distributive, procedural, and restorative. In our sample, states tended to focus on distributive and procedural tenets over recognition and restorative tenets.
- Finally, our review suggested that energy equity metrics are in nascent stages (if they exist in a state). Affordability and energy burden were identified as metrics in multiple cases and appeared in several different forms.
- Future work should improve upon the database and analysis by (1) focusing on equity objective definitions, (2) detailing the conception and history of equity actions, (3) assessing the continuation of energy equity actions among states, (4) examining the tradeoffs related to metric harmonization, and (5) defining comprehensive, durable energy equity action.

II. Introduction

Equity Cohort States and Study Context

- Many states are considering ways to incorporate energy equity and justice into electric regulation.
- Some have already started down this path, either due to legislative requirements via new or updated statutes, executive mandates through orders and policy statements, or regulatory initiatives promulgated through docketed proceedings.
- Given the novelty of issues and solutions under consideration, states at all stages could benefit from an awareness of what others are doing.
- For this reason, the Department of Energy (DOE) funded a set of tasks to develop (1) a cohort of equity-related technical assistance (TA) projects (the Equity Cohort), and (2) a database of current energy equity-related regulation in the US.
- This report summarizes the contents of the Current State of Equity Regulation database and synthesizes some key findings.

Task 1: Equity Cohort

Hawaii	Maine	Washington	Wisconsin
Develop a framework for equitable utility-scale RE procurement	Identify equitable rate design frameworks & evaluate DER/EE tech	Identify equitable clean energy programs & rate plans; develop metrics	Conduct energy burden analysis that informs rate design

Task 2: Current State of Equity Regulation

Equity Database

Develop a database of executive, legislative, and regulatory actions focusing on energy equity and directed at electricity and natural gas utilities.

Study Boundaries

This study is *not*...

A comprehensive study of all energy equity programming in the US.

An account of energy equity legislation/regulation that occurred during a long time period.

An exercise in defining energy equity or identifying best practices.

A causal analysis of what drivers led to what outcomes.

Instead, our intent is to...

Provide a representative sample of state **executive**, **legislative**, and **regulatory** actions focusing on equity and directed at electricity and natural gas utilities.

Review recent dockets and legislation published between **January 2020 – July 2022.**

Enable states to define energy equity and best practices in their own terms.

Provide high-level, **exploratory analysis** and identify trends.

III. Analytical Approach

Database Organization

Research Questions

Exploratory Analysis

Overview

- Data Gathering & Filtering: LBNL and PNNL partnered with E9 to develop a database of executive, legislative, and regulatory actions focusing on energy equity and directed at electricity and natural gas utilities. E9 maintains a database of public utilities commission (PUC) dockets, news, and related energy policy activities. In this work, E9 augmented their database with new executive and legislative resources focused on energy equity.
- Database Organization: We scanned the individual dockets, legislation, and executive orders for key words identified as pertaining to energy equity and equitable processes. Some categorization was completed within the database (e.g., defining and organizing energy equity/justice tenets).
- Research Questions: This research focused on emerging definitions and applications of equity by applying a two-step procedure: (1) identifying equity objectives in executive, legislative, and regulatory actions; and (2) identifying their intended outcomes. The resulting database allows researchers to ask questions related to drivers, objectives, and outcomes.
- Exploratory Analysis: We performed counts, mapping, and comparisons with other energy policies to draw general observations about energy equity practices across the US. Furthermore, we developed high-level graphical representations to illustrate relationships between data.

Database Organization

Research Questions

Exploratory Analysis

Raw Data



Filtering



Database

- **1.** E9's existing database included PUC dockets, news, and related energy policy activities related to nine topics:
- Resource Planning
- Community Energy
- Demand Management
 Utility Business
- Distributed Energy
- Models

Smart Grid

- Competition
- Distribution System
- Electrification
- **2.** E9 expanded their database by searching the following resources for equity-related executive, legislative, and regulatory actions and drivers:
- Legiscan
- PUC Websites
- Resources from LBNL, Rocky Mountain Institute, and the Regulatory Assistance Project.

- **1.** The raw data was filtered for equity actions using analyst judgement and the following key words:
- Equity/Equitable
- Environmental Justice
- Disadvantaged
- Diversity

- Intervenor Compensation
- Race/Racial
- Transparency
- Communities
- 2. We cast a wide net for collecting energy equity metrics information in our database:
- Existing/directed/pending
- Qualitative/quantitative
- Other program tracking
- **3.** Finally, the raw data was filtered for the timeframe of interest: January 2020 – July 2022

- **1.** A total of **95 actions** were identified across 22 states and Washington D.C.
- 2. The database contains 19 variables tracked for each action, including driver(s), regulatory focus, objective(s), outcome(s), and metric(s).
- 3. The resulting sample contains 410 observations that describe unique combinations of actions and variables.

Database Organization

Research Questions

Exploratory Analysis

- □ E9 delivered the database to LBNL and PNNL who subsequently performed three organizational steps:
 - Step 1: Breaking out drivers into multiple rows
 - Step 2: Omitting actions that didn't have assigned drivers from the analysis of drivers
 - Step 3: Organizing energy justice/equity tenets
- Energy equity/justice tenet organization:
 - The field of energy equity has established tenets that represent different dimensions of justice.
 - LBNL and PNNL assigned certain **outcomes** to each **tenet**. This approach allows a mapping of tenets, but does not capture the potential interaction and synergies.

Recognition

- Demographics
- Program design
- PUC hire or consultant
- Supplier diversity
- Workforce

Distributive

- Access to innovative financing or technologies
- Affordability
- Customer reliability
- Distribution investments
- Rate design
- Utility incentive

Procedural

- Creating working groups
- Education/outreach
- Enhanced party representation
- Enhanced engagement

Restorative

- Environmental effects
- Customer protection
- Community resilience
- Renewable energy siting
- Imbalance for legacy customers

Objective

Outcome

Example of how a single docket was organized in the database:

Action

Driver Regulatory Focus

Executive Resource planning

- This example corresponds to Michigan Public Service Commission Docket U-21090.
- The docket was counted as an energy equity action, the unit of accounting in the database.
- The driver of equity action was identified as executive, as the docket responds to Executive Directive 2019-06 by including justice considerations.
- The regulatory focus was identified as resource planning, as this docket focuses on an integrated resource planning.
- Multiple equity-related objectives were identified in the screening.
- Multiple equity-related outcomes support the objectives identified.

Recognizing Education/ disadvantaged outreach communities. specifically **Demographics** Identifying environmental justice as a goal Environmental effects Transparency

Database Organization

Research Questions

Exploratory Analysis

This research focuses on emerging definitions and applications of equity by applying a two-step procedure: (1) identifying equity objectives in executive, legislative, and regulatory actions; and (2) identifying their intended outcomes. The resulting database allows researchers to ask questions related to drivers, objectives, and outcomes.

- Who took action on energy equity?
- 2. Which equity objectives were identified?
- 3. How were drivers, regulatory focus, objectives, and outcomes linked?
- 4. Which energy equity/justice tenets were represented?
- 5. What energy equity metrics were identified?

Database Organization

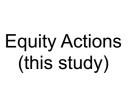
Research Questions

Exploratory Analysis

We performed **counts**, **mapping**, and **comparisons** with other energy policies to draw general observations about how energy equity might be identified across the country and how it may relate to other energy initiatives.

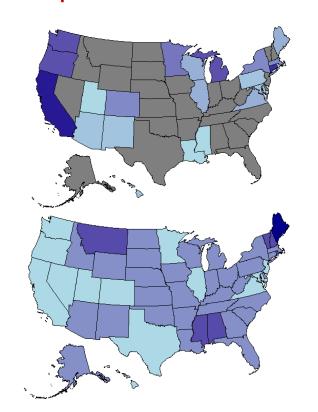
We graphically assessed relationships of count and relative significance between data. These flows link regulatory focus, objective, drivers, and outcomes.

Illustrative Graphics

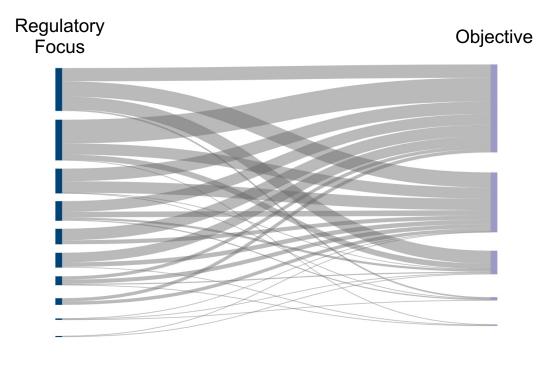


VS

Average Energy Burden



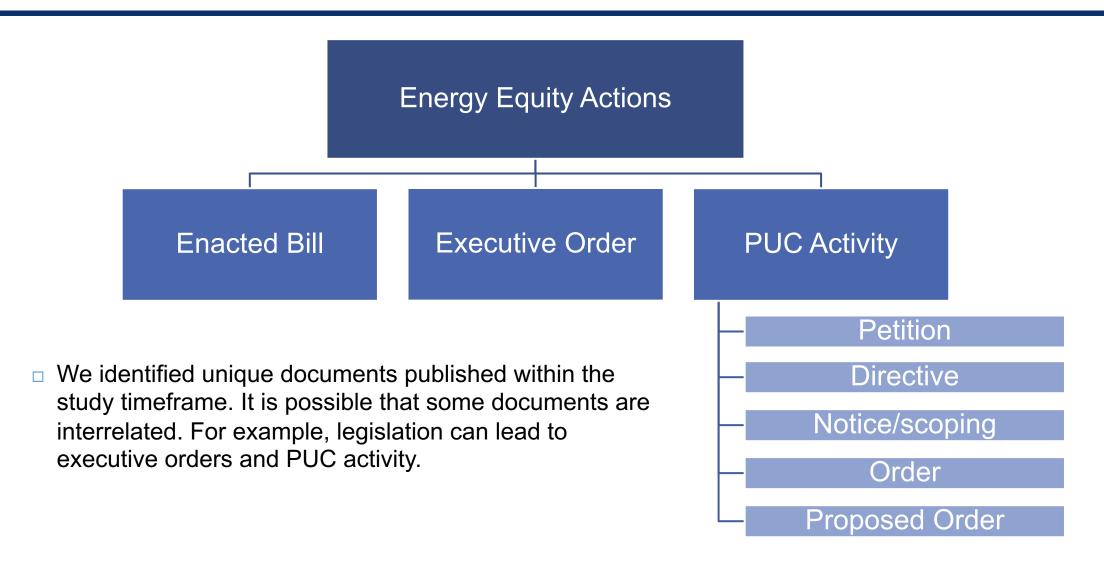
Illustrative Graphic



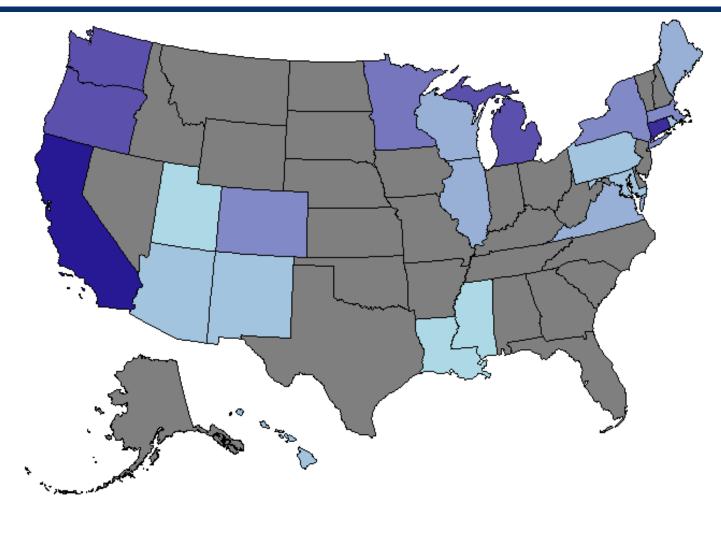
IV. Results

Who took action on energy equity?

Three categories of energy equity actions were defined, with additional details for PUC activities.



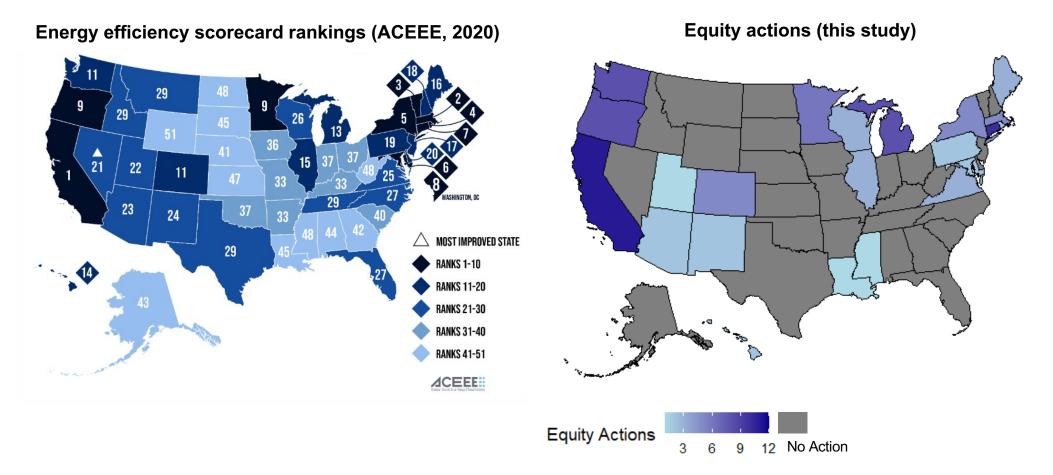
Almost half of states took action on energy equity between January 2020 and July 2022.



- The screening process identified 95 equity actions taken from January 2020 to July 2022 across 22 states and Washington, D.C.
- Only 13 states took three or more equity actions:
 - □ CA □ MN
 - □ CO □ NY
 - □ CT □ OR
 - □ IL □ VA
 - □ MA □ WA
 - □ ME □ WI

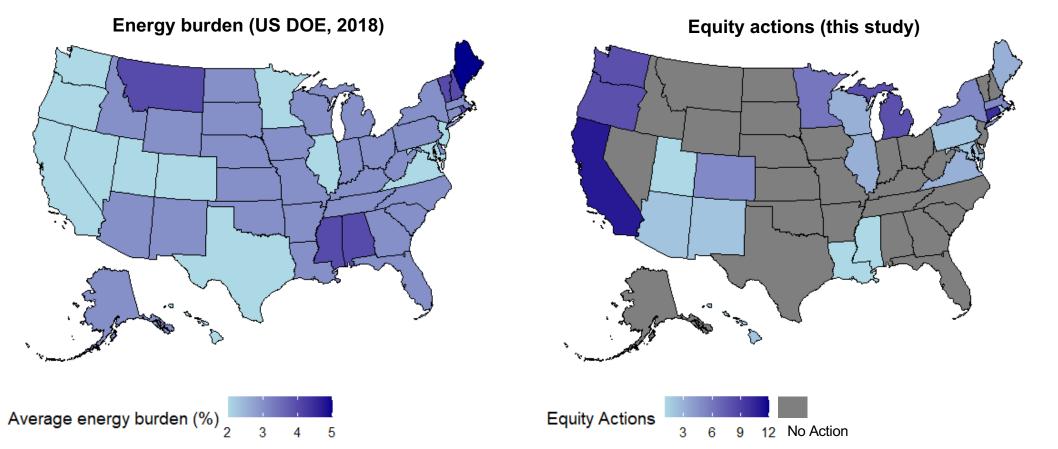
States that took equity action correlated with states that have historically taken energy efficiency action.

- States taking equity actions may align with states that have historically supported customer energy programs.
- A comparison between ACEEE State Energy Efficiency Scorecards and this study shows such possible correlation.
- □ However, there are notable cases of states with high performance in energy efficiency, but no observed action on energy equity (e.g., VT).



No strong correlation was found between average energy burden in a state in 2018 and the number of equity actions identified in this study.

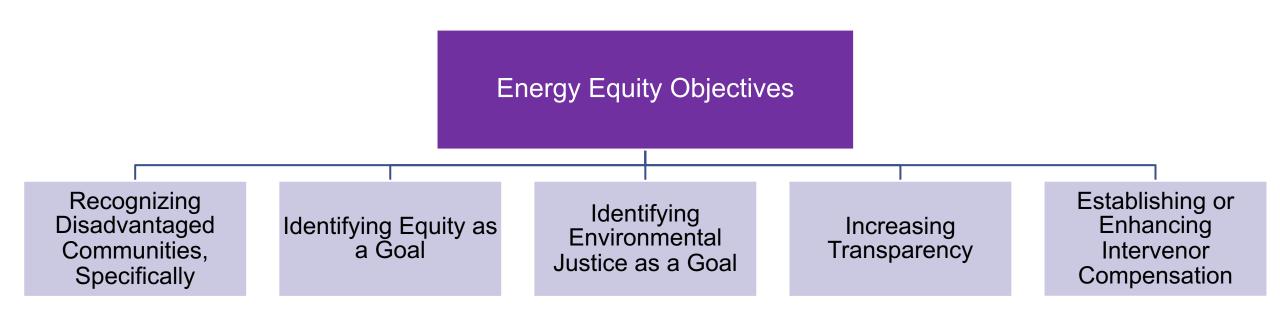
- Energy burden is defined as the portion of annual household income spent on energy.
- State level energy burdens represented in this figure may not represent local levels of energy burdens, which could be considerably higher/lower (and may also correlate with equity actions taken at the state level).
- States with high average energy burdens may be taking energy equity actions as a response (e.g., ME).
- States with **low** average energy burden may addressing this issue through their energy equity actions (e.g., CA, WA, and OR).



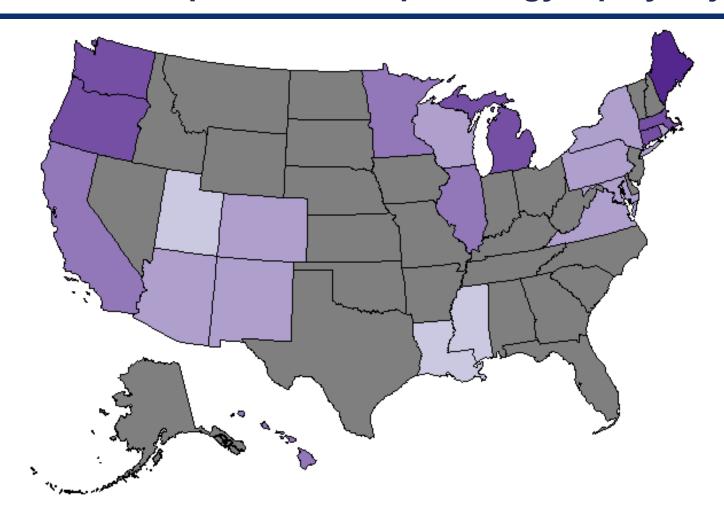
21

Which equity objectives were identified?

Five categories of energy equity objectives were defined.

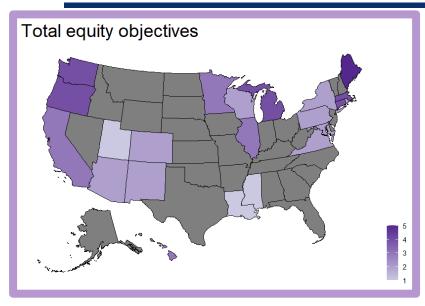


Some states pursued multiple energy equity objectives.

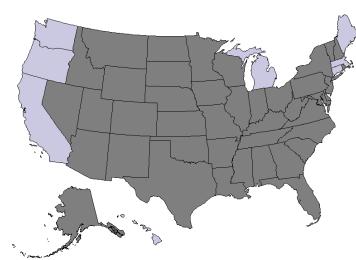


- Maine is the only state that identified all five objectives. This was achieved through a combination of three equity actions:
 - An intervenor funding inquiry (docket 2022-00180)
 - "An Act To Ensure Transmission and Distribution Utility Accountability" (legislative document 1959)
 - "An Act To Require Consideration of Climate and Equity Impacts by the Public Utilities Commission" (legislative document 1682)
- Three states identified only one equity objective (LA, MS, and UT); each of these states had only one equity action.

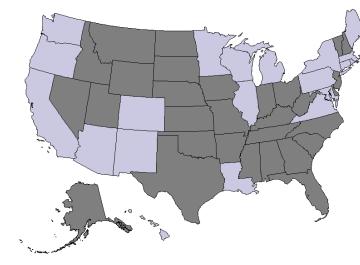
The three states (LA, MS, and UT) with only one equity objective focused on different objectives.



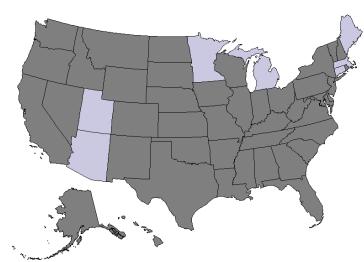
Identifying Environmental Justice as a Goal



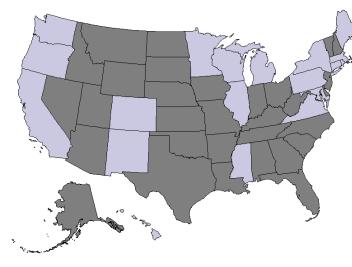
Recognizing Disadvantaged Communities, Specifically



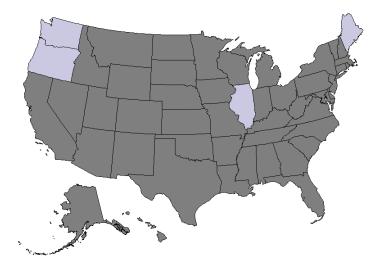
Increasing Transparency



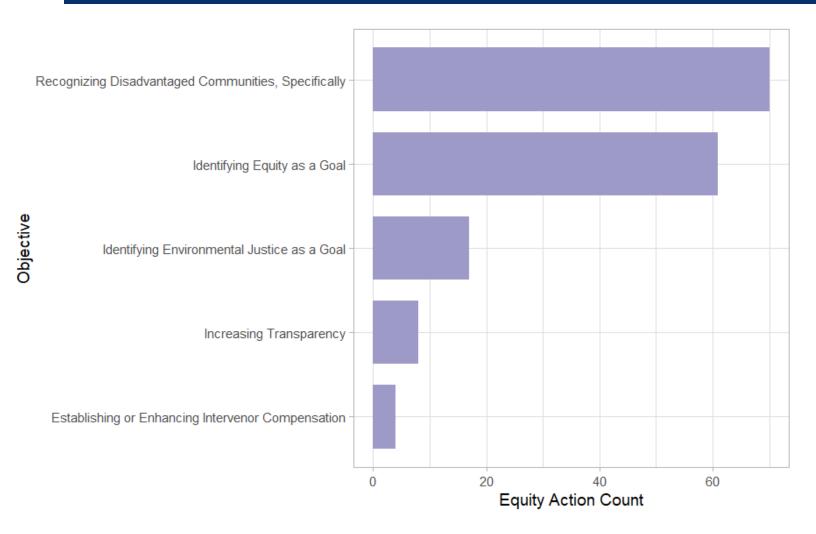
Identifying Equity as a Goal



Establishing or Enhancing Intervenor Compensation

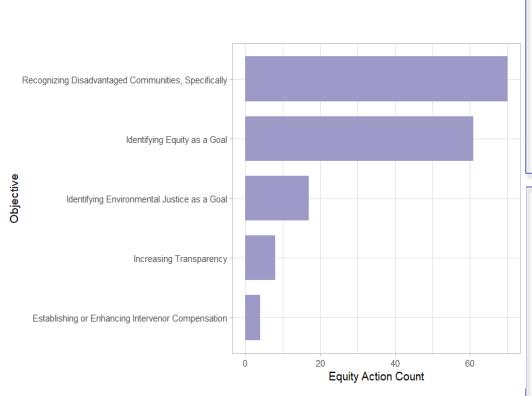


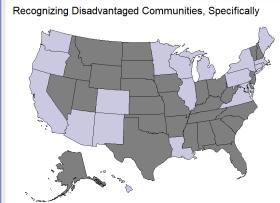
Recognition and equity/justice goals were the most common objectives.



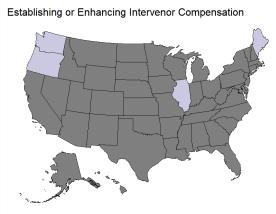
- Many of the 95 equity actions were associated with multiple objectives, leading to a total count of 160 actionobjective combinations.
- Recognizing Disadvantaged
 Communities, Specifically was the
 most frequently identified objective,
 followed by Identifying Equity as a
 Goal. Together, these two objectives
 represented 82% of equity actions in
 our database.
- Establishing or Enhancing Intervenor Compensation was identified in only four actions.

Many states recognized disadvantaged communities as their main objective; fewer established/enhanced intervenor compensation.





87% of states with equity actions had an objective of Recognizing
 Disadvantaged Communities,
 Specifically. Due to its high prevalence and the fact that it appeared in one of the states considered to be in nascent stages (i.e., LA), this objective may be a more accessible entry into energy equity than other objectives.

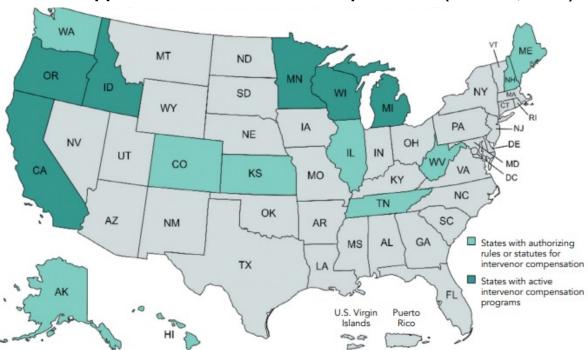


- The objective of Establishing or Enhancing Intervenor Compensation was identified least often among objectives, and by the fewest states.
- This could be for a number of reasons:
 - The phrasing of this objective is specific, whereas others are worded more broadly (e.g., could capture more intent).
 - Intervenor compensation could have been established and/or enhanced in actions taken before our search period (Jan 2020 – Jul 2022).

Intervenor compensation is one objective for increasing energy equity that has been employed by states since before our period of data collection.

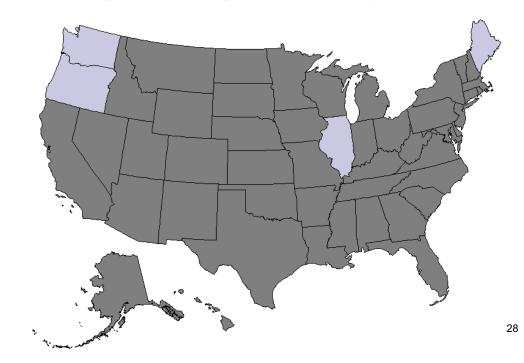
- According to NARUC (2021), six states have active intervenor compensation programs (CA, ID, MI, MN, OR, and WI) and an additional ten states have authorizing rules or statues in place for intervenor compensation.
- Our equity screening identified only four states with the objective of Establishing or Enhancing Intervenor Compensation.
- States with active programs or authorizing rules that were not identified in the equity screening may have had documented intervenor compensation actions that preceded the study timeframe (January 2020 – July 2022).

State approaches to intervenor compensation (NARUC, 2021)



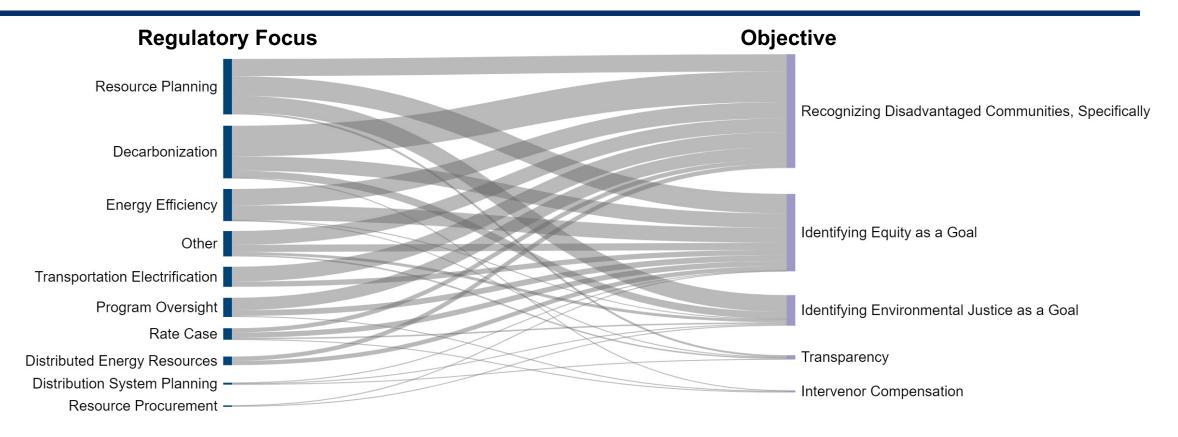
This study

Establishing or Enhancing Intervenor Compensation



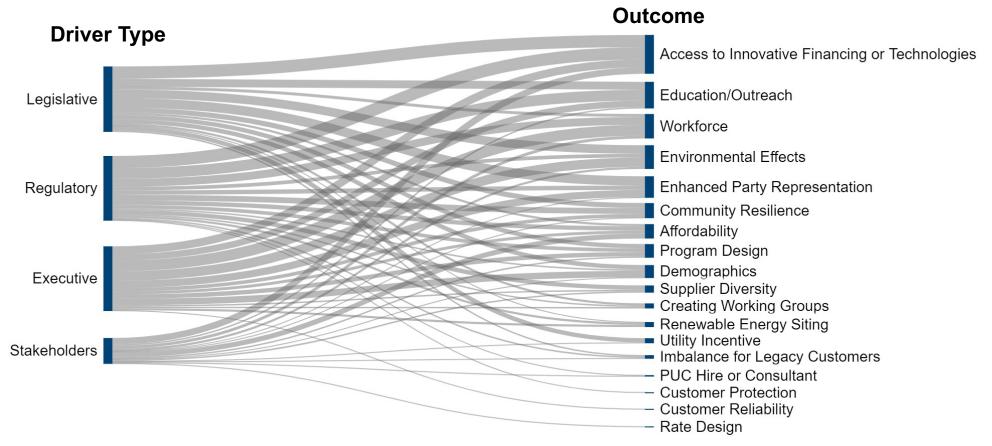
How were drivers, regulatory focus, objectives, and outcomes linked?

Energy equity was associated with a variety of regulatory focus areas.



- Resource Planning and Decarbonization were the most frequently identified regulatory focus areas for energy equity action (left axis).
- □ The most frequently observed association was between *Decarbonization* and *Recognizing Disadvantaged Communities, Specifically.*
- Equity-focused Resource Planning activities were aimed equally at Recognizing Disadvantaged Communities, Specifically; Identifying Equity as a Goal; and Identifying Environmental Justice as a Goal.
- □ There were activities from **every regulatory focus area** that sought to *Identify Equity as a Goal*.

There was no leading driver of energy equity outcomes.



- The three governmental driver categories (legislative, executive, and regulatory) were roughly evenly divided across the sample.
- The executive branch seemed most focused on driving workforce outcomes, whereas both the legislative and regulatory branches were most focused on access to innovative financing and technologies.
- The strength of executive drivers may depend on the state. Utility commissioners in 36 states are governor-appointed, suggesting that regulatory actions in those states may respond more directly to executive action.
- 41% of the 410 observations in our sample did not include an identified driver. Those cases were omitted from this diagram.

Stakeholder-driven action prioritized affordability.

analysis, we only examined where

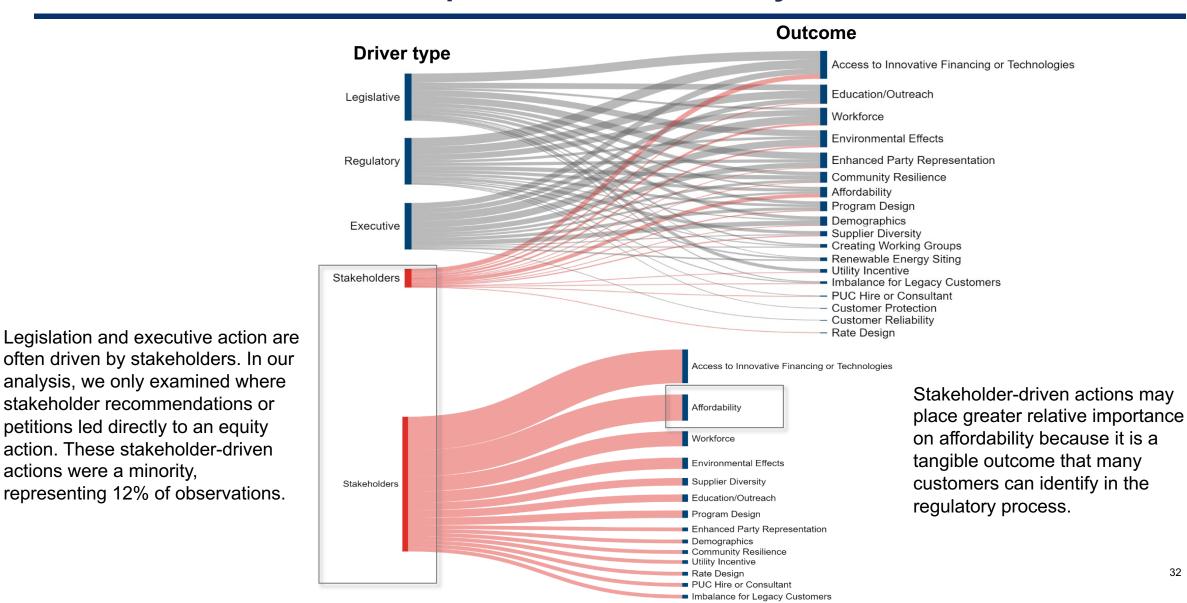
stakeholder recommendations or

petitions led directly to an equity

action. These stakeholder-driven

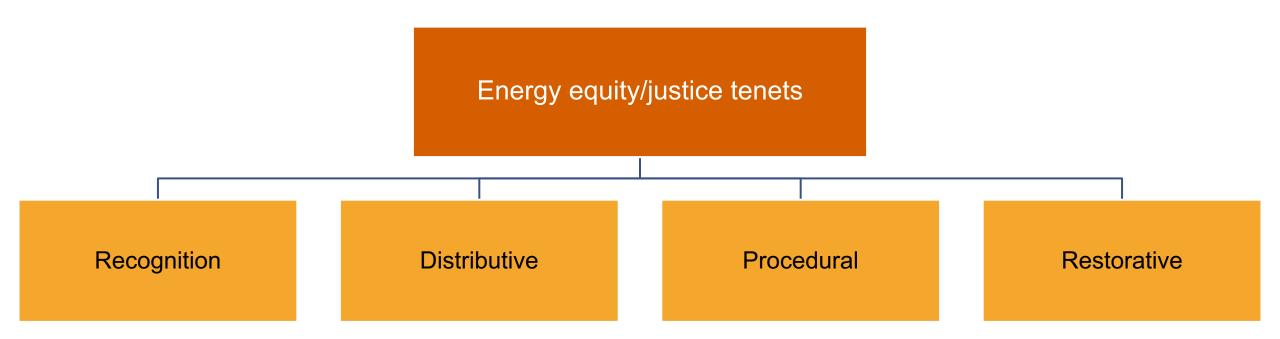
representing 12% of observations.

actions were a minority,

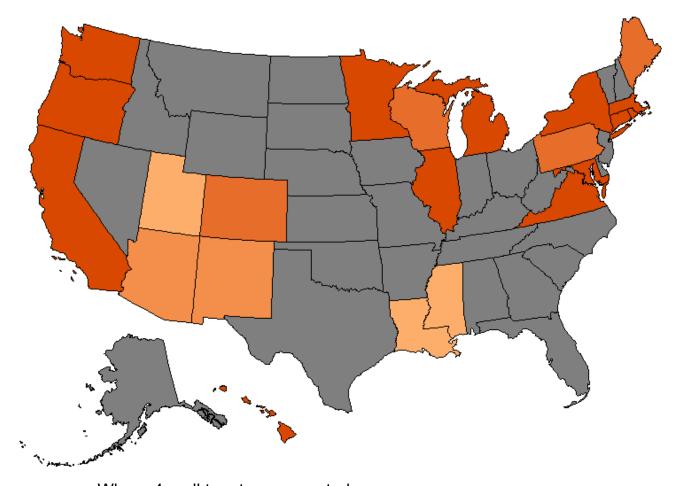


Which energy equity/justice tenets were represented?

Four energy equity/justice tenets were defined.



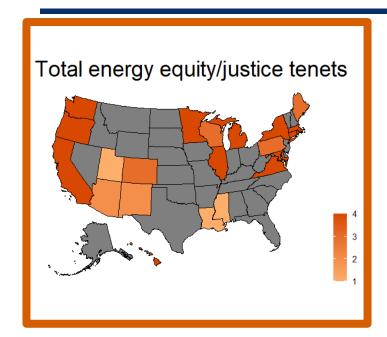
Most states that have taken energy equity actions addressed multiple energy equity/justice tenets.



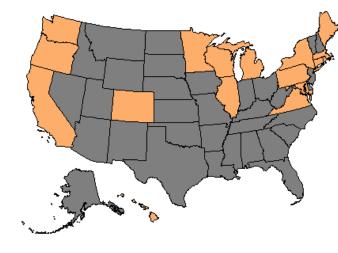
- 19 states and Washington D.C. pursued more than one energy equity/justice tenet in their actions.
- Four (4) states taking equity actions
 covered **three** of the **four** tenets.
- Over half (13) of states taking equity action covered four of the four tenets.

Equity tenets

Almost every state in our sample included procedural or distributive tenets; fewer states focused on recognition or restorative.

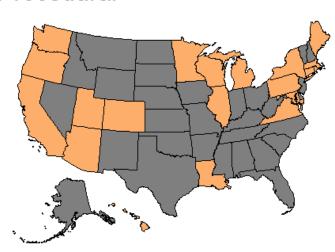


Recognition

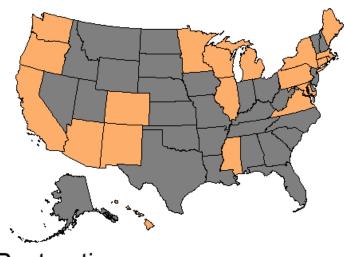


Procedural

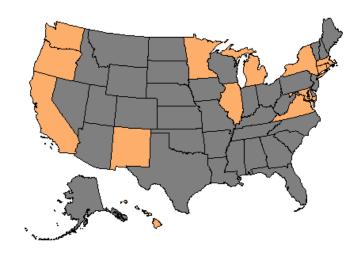
- Energy equity/justice tenets often have synergies that were not necessarily captured in this mapping analysis.
- Four (4) states are addressing either Distributive, Procedural, and/or Recognition justice without addressing Recognition justice: AZ, LA, NM, and UT.



Distributive

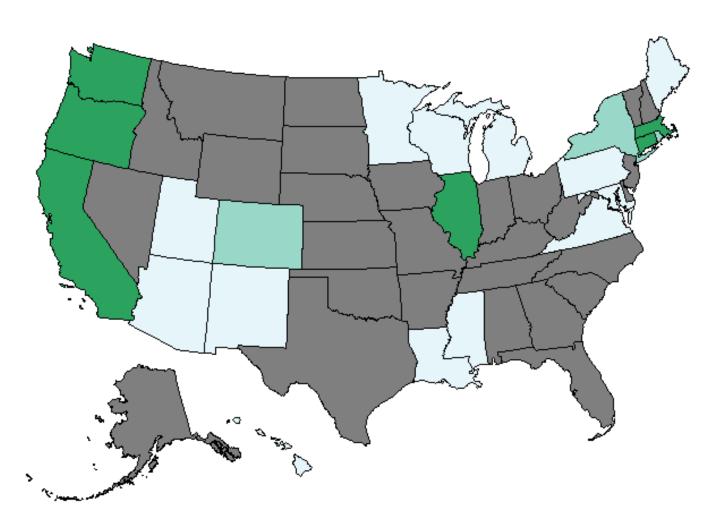


Restorative



What metrics were identified?

We found that energy equity metrics were still emerging and not widely implemented.

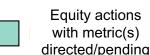


Due to the nascent state of energy equity metric development across the US, we cast a wide net for collecting information in our database. We included:

- Metrics that were identified (i.e., explicitly defined) or directed/pending;
- qualitative and quantitative metrics;
- tracking data that weren't previously considered equity metrics but are connected to energy equity actions in this study (e.g., participation in energy efficiency programs, spending on LMI customers, and disconnection rates).

Only a subset of states that have taken energy equity actions have identified corresponding metrics:

- Thirteen (13) states and Washington, D.C. have taken equity actions, but have not identified or directed the development of metrics.
- Six (6) states have identified energy equity metrics: CA, CT, IL, MA, OR, and WA.
- Three (3) states have pending metrics or a directive to develop metrics: CO, NY, and RI.





Energy equity metrics were not harmonized (e.g., affordability and energy burden appeared multiple times in different forms).

State	Specific metrics identified
CA	 Hours at minimum wage required to pay for essential utility services Vulnerability index of various communities in California Ratio of essential utility service charges to non-disposable household income
СТ	 "A metricto track and increase participation in energy efficiency programs among customers that are enrolled in the Matching Payment Program"
IL	"Equity/affordability"
MA	 "An equity index metric reporting energy efficiency, demand response, heating electrification, and electric vehicle infrastructure investments in environmental justice communities" Community solar enrollment
OR	 Energy burden Disconnections for residential customers and disconnections for small commercial customers Supplier diversity: contract spend for contractors and subcontractors Organizations engaged and their community representation Numbers and nature of outreach efforts in energy-burdened communities EV ownership per capita (per census tract) Amount of money spent on underserved communities
WA	 Energy burden Community ownership of resources Resiliency Nonenergy benefits Public health

V. Conclusions and Future Work

Conclusion 1: This database of equity-focused executive, legislative, and regulatory actions on electricity and natural gas can provide foundational data for state-level or topic-specific case studies.

A total of **95 actions** were identified across **22 states and Washington D.C.**

The database contains **19 variables** including state, docket abstract, URLs, drivers, and metrics

The resulting sample contains **410 observations** that describe unique processes and outcomes

We provide source documentation (i.e., URLs) for dockets and specific actions

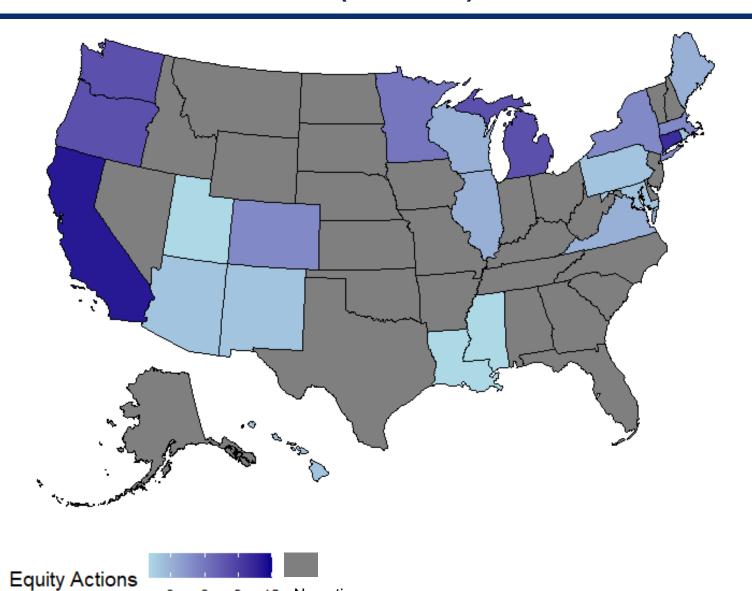
The Appendix provides details of terminology changes we made between the database and this report

We include summaries and extracts from the original documents

Screen Capture of Database

State	Authoritu	Enorgy Tuno	Docket	Docket	Docket	Docket URL Dock	ket IIIIID	Action Date	Action	Action LIDI	Action UUID	Driver	Driver	Drosses	Process	Outcome	Outcome	Motrico
State	Authority	Energy Type	Abstract	Number	Keywords	DOCKET OKL DOCK	ket OOID	Action Date	Type	ACTION ORL	ACTION OUID	Dilvei	Description	Process	Description	Outcome	Description	Metrics
AZ	Docket	Electricity	COVID-19 Service Dis	AU-00000A-20-005	O Program Oversight	https://e9rada 5698E	E125A2394F	05/12/2020	Directive	https://e9rada	02BAF2BFB7344F	56B74A5945	074BC185	Recognizing Disac	d Arizona Commissio	Distribution Invest	Commissioner Kenned	y questioned ho
AZ	Docket	Electricity	IOU Clean Energy Tra	E-00000A-22-0149	Resource Planning	http://e9radar 49D76	66A024CA4	06/07/2022	Directive	https://e9rada	82B40041D67F4	558810D79C	A8E1F6CCF	Transparency	The office of Comm	i Education/Outread	Commissioner Marque	z Peterson state
CA	Agency	Electricity & Natu	Equity in the 2022 In	21-IEPR-04	Resource Planning	http://e9radar 23EF8	C41994544	04/22/2022	Notice/Scoping	https://e9rada	A4E0A1C30D164	Executive, LE	O B-30-15 established	Identifying Equity	"The 2022 IEPR Upo	Access to Innovativ	The CEC will also revisi	t the Energy Equi
CA	Agency	Electricity & Natu	Equity in the 2022 In	21-IEPR-04	Resource Planning	http://e9radar 23EF8	C41994544	04/22/2022	Notice/Scoping	https://e9rada	A4E0A1C30D164	Executive, LE	O B-30-15 established	Identifying Enviro	The CEC's scoping	Access to Innovativ	The CEC will also revis	t the Energy Equi
CA	Agency	Electricity & Natu	Equity in the 2022 In	21-IEPR-04	Resource Planning	http://e9radar_23EF8	C41994544	04/22/2022	Notice/Scoping	https://e9rada	A4E0A1C30D164	Executive, LE	O B-30-15 established	Identifying Equity	"The 2022 IEPR Upo	Community Resilier	The CEC will revisit End	rgy Equity Indica
CA	Agency	Electricity & Natu	Equity in the 2022 In	21-IEPR-04	Resource Planning	http://e9radar_23EF8	C41994544	04/22/2022	Notice/Scoping	https://e9rada	A4E0A1C30D164	Executive, LE	O B-30-15 established	Identifying Enviro	The CEC's scoping	Community Resilier	The CEC will revisit End	rgy Equity Indica
CA	Agency	Electricity & Natu	Equity in the 2022 In	21-IEPR-04	Resource Planning	http://e9radar_23EF8	C41994544	04/22/2022	Notice/Scoping	https://e9rada	A4E0A1C30D164	Executive, LE	O B-30-15 established	Identifying Enviro	The CEC's scoping	Program Design	The structure for a frai	nework was outli
CA	Agency	Electricity & Natu	Equity in the 2022 In	21-IEPR-04	Resource Planning	http://e9radar 23EF8	C41994544	04/22/2022	Notice/Scoping	https://e9rada	A4E0A1C30D164	Executive, LE	O B-30-15 established	Identifying Equity	"The 2022 IEPR Upo	Program Design	The structure for a frai	nework was outli
CA	Agency	Electricity & Natu	Equity in the 2022 In	21-IEPR-04	Resource Planning	http://e9radar 23EF8	C41994544	04/22/2022	Notice/Scoping	https://e9rada	A4E0A1C30D164	Executive, LE	O B-30-15 established	Identifying Equity	"The 2022 IEPR Upo	Education/Outread	The framework will inc	lude recommend
CA	Agency	Electricity & Natu	Equity in the 2022 In	21-IEPR-04	Resource Planning	http://e9radar_23EF8	C41994544	04/22/2022	Notice/Scoping	https://e9rada	A4E0A1C30D164	Executive, LE	O B-30-15 established	Identifying Enviro	r The CEC's scoping	Education/Outreac	The framework will inc	lude recommend
CA	Agency	Electricity & Natu	Equity in the 2022 In	21-IEPR-04	Resource Planning	http://e9radar 23EF8	C41994544	04/22/2022	Notice/Scoping	https://e9rada	A4E0A1C30D164	Executive, LE	O B-30-15 established	Identifying Enviro	r The CEC's scoping of	Enhanced Party Rep	"The Lead Commission	er encourages th
CA	Agency	Electricity & Natu	Equity in the 2022 In	21-IEPR-04	Resource Planning	http://e9radar_23EF8	C41994544										"The Lead Commission	
CA	Docket		PG&E Disadvantage		Distributed Energy F	http://e9radar_FD536	5788130440										The disadvantaged co	
CA	Docket	Electricity & Natu	Energy Efficiency Por	R.13-11-005	Energy Efficiency	http://e9radar F63BD	D3BEED2041	05/26/2021					his rulemaking has be				The objectives of equi	

Conclusion 2: Almost half of states (22 + DC) took action on energy equity.



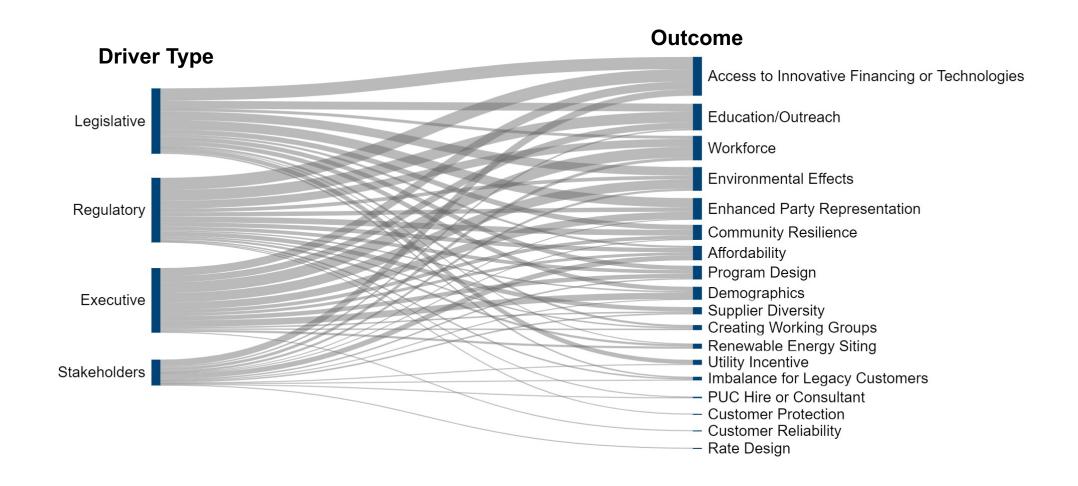
12 No action

Conclusion 3: It remains to be seen what combination of equity actions, objectives, and metric-setting will have the greatest effect in increasing energy equity in a given state.

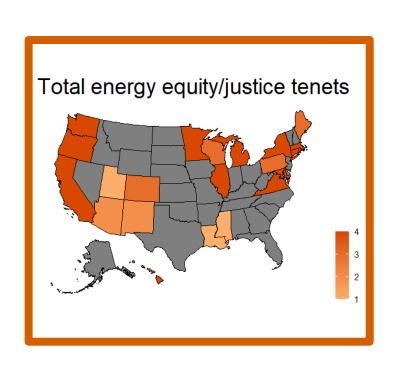
Table of states that have taken three (3) or more equity actions, as well as the number of objectives and a description of metrics.

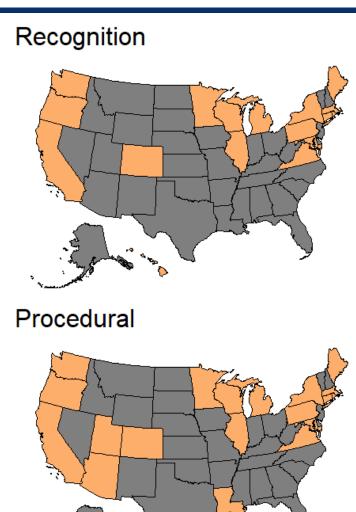
State	# of Actions	# of Objectives	Specific metrics identified
CA	11	3	 Hours at minimum wage required to pay for essential utility services Vulnerability index of various communities in California Ratio of essential utility service charges to non-disposable household income
CT	10	4	"A metricto track and increase participation in EE programs among customers that are enrolled in the Matching Payment Program"
MI	8	4	N/A
OR	8	4	 Energy burden Disconnections for residential customers and disconnections for small commercial customers Supplier diversity: contract spend for contractors and subcontractors Organizations engaged and their community representation Numbers and nature of outreach efforts in energy-burdened communities EV ownership per capita (per census tract) Amount of money spent on underserved communities
WA	8	4	 Energy burden Community ownership of resources Resiliency Nonenergy benefits Public health
MN	6	3	N/A
MA	5	4	 "An equity index metric reporting energy efficiency, demand response, heating electrification, and electric vehicle infrastructure investments in environmental justice communities" Community solar enrollment
СО	5	2	N/A
NY	5	2	N/A
IL	3	3	"Equity/affordability"
ME	3	5	N/A
VA	3	2	N/A
WI	3	2	N/A

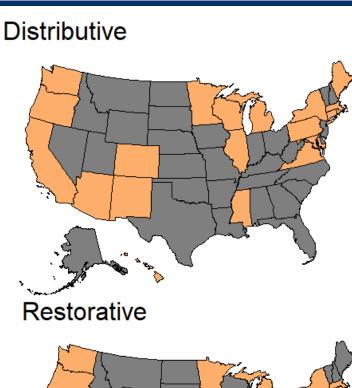
Conclusion 4: There was no leading driver of energy equity outcomes.

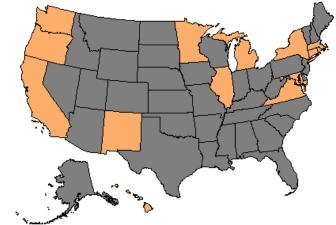


Conclusion 5: Almost every state in our sample included procedural or distributive tenets; fewer states focused on recognition or restorative.

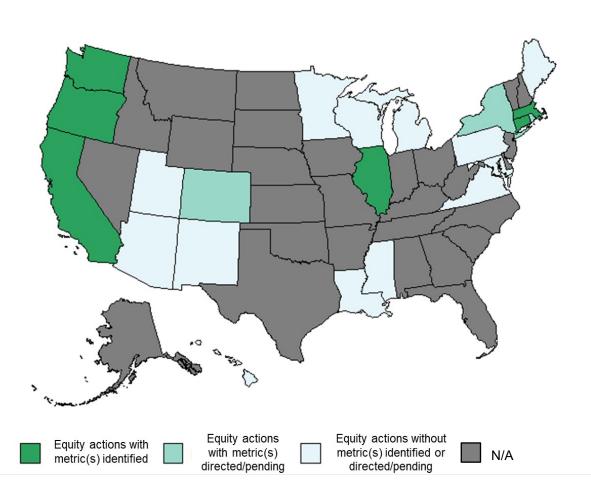








Conclusion 6: Metrics were not widely implemented or harmonized.



State	Specific metrics identified
CA	 Hours at minimum wage required to pay for essential utility services Vulnerability index of various communities in California Ratio of essential utility service charges to non-disposable household income
СТ	"A metricto track and increase participation in energy efficiency programs among customers that are enrolled in the Matching Payment Program"
IL	"Equity/affordability"
MA	 "An equity index metric reporting energy efficiency, demand response, heating electrification, and electric vehicle infrastructure investments in environmental justice communities" Community solar enrollment
OR	 Energy burden Disconnections for residential customers and disconnections for small commercial customers Supplier diversity: contract spend for contractors and subcontractors Organizations engaged and their community representation Numbers and nature of outreach efforts in energy-burdened communities EV ownership per capita (per census tract) Amount of money spent on underserved communities
WA	 Energy burden Community ownership of resources Resiliency Nonenergy benefits Public health

Future Work

- Providing a closer look at equity objectives: Currently, our database assigns relatively broad language for some of our objectives and specific language for other objectives. In a next iteration of the database, it would be valuable to delve into the dockets further and provide more specific language to describe the energy equity objectives.
- Detailing the conception and history of equity actions: Currently, our database identifies whether the equity action is a result of an executive, legislative, regulatory, or stakeholder driver. These relationships were complex and difficult to identify for all of our observations (i.e., 41% of our 410 observations did not include a driver). We suggest looking into and documenting the full chain of events and docket history by delving through the source documentation, including those that came before the start of our study period (January 2020) as well as those coming from state energy offices (SEOs).
- Assessing continuation of energy equity actions among states: Energy efficiency programs, intervenor compensation, and disconnection moratoriums have been implemented in states far before the start of our study period. In the next iteration of the database, it would be valuable to understand (1) how long this programming has existed, (2) which states are emphasizing these current practices in light of equity considerations, (3) which states are addressing equity in entirely new ways, and (4) which states are pursuing energy equity through their SEOs.
- Examining the tradeoffs related to metric harmonization: Only a few states have implemented metrics. Among the states that have developed them, their metrics tended to reflect the local legislative and regulatory circumstances. Future research should address the balance of harmonizing metrics across states and developing metrics that shed light on specific, localized phenomena.
- Defining comprehensive, durable energy equity action: By collaborating with the DOE Equity Cohort and other stakeholders, insights from this equity database may be useful in informing a set of best practices for increasing energy equity across the US (e.g., standardizing objectives and linking them with trackable outcomes/metrics).

VI. References

References

- ACEEE. (2020). The 2020 State Energy Efficiency Scorecard. American Council for an Energy-Efficient Economy. https://www.aceee.org/research-report/u2011
- NARUC. (2021). State Approaches to Intervenor Compensation. National Association of Regulatory
 Utility Commissioners. https://pubs.naruc.org/pub/B0D6B1D8-1866-DAAC-99FB-0923FA35ED1E
- US DOE. (2018). Low-Income Energy Affordability Data Tool. U.S. Department of Energy. https://www.energy.gov/eere/slsc/maps/lead-tool

VII. Appendix

Database Organization [1/2]

All fields and sub-fields collected in the database

Action

- PUC Activity
 - Notice/scoping
 - o Order
 - o Directive
 - o Petition
 - o Proposed order
- Enacted bill
- Executive order
- Agency plan

Driver

- Executive
- Legislative
- Regulatory
- Stakeholders

Regulatory Focus

- Resource planning
- Decarbonization
- Energy efficiency
- Transportation electrification
- Program oversight
- Rate case
- Distributed energy resources
- Distribution system planning
- Other

Objective

- Recognizing disadvantaged communities, specifically
- Identifying equity as a goal
- Identifying environmental justice as a goal
- Transparency
- Intervenor compensation

Outcome

- Access to innovative financing or tech
- Education/outreach
- Workforce
- Environmental effects
- Enhanced party representation
- Community resilience
- Affordability
- Program design
- Supplier diversity
- Creating working groups
- RE siting
- Utility incentive
- Imbalance for legacy customers
- PUC hire or consultant
- Customer protection
- Customer reliability
- Rate design
- Demographics
- Distribution investments
- Enhanced engagement

Database Organization [2/2]

Variable Name Changes LBNL and PNNL made two variable name changes to better align with the research questions and exploratory analysis methods.

Original E9 Insights Database	LBNL and PNNL Analysis
Process	Objective
Keyword	Regulatory Focus

Tenet Organization

Distributive

LBNL and PNNL Assigned certain Outcomes into each Energy Equity/Justice Tenet.

Recognition

 Access to innovative financing or technologies Affordability Customer reliability Distribution investments Rate design Utility incentive 	 Demographics Program design PUC hire or consultant Supplier diversity Workforce 	 Creating working groups Education/outreach Enhanced party representation Enhanced engagement 	Environmental effects Customer protection Community resilience Renewable energy siting Imbalance for legacy customers
---	---	---	---

Driver Re-categorization

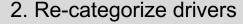
LBNL and PNNL organized the original drivers into four categories:

Driver (Raw)	Driver (Updated)
Executive	1. Executive
Legislation	2. Legislative
Commission Initiative	3. Regulatory
Rules	3. Regulatory
Prior Commission Order	3. Regulatory
Settlement	3. Regulatory
Stakeholder Recommendations	4. Stakeholders
Petition	4. Stakeholders

Example of Driver Organization

1. Separate out distinct drivers

State	Driver
AZ	N/A
СТ	Executive, Commission Initiative



Procedural

Restorative

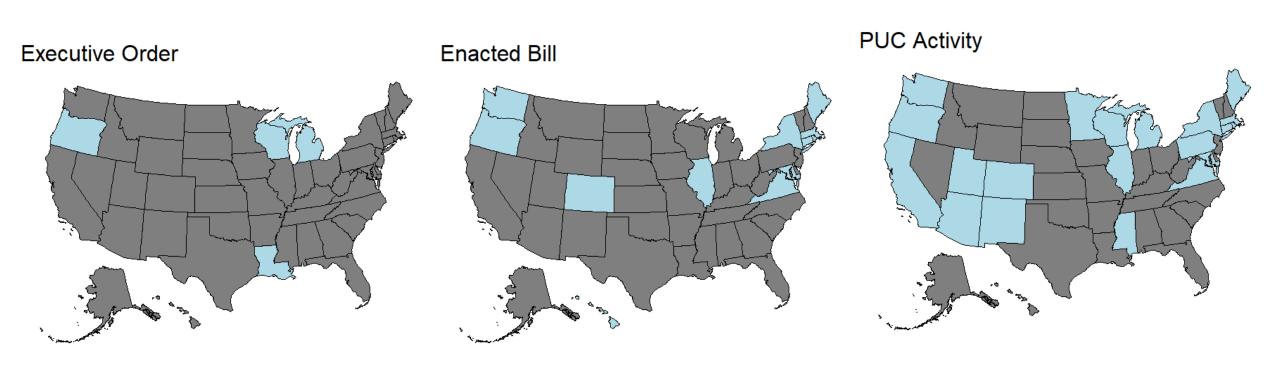
State	Driver
AZ	N/A
CT	Executive
СТ	Commission Initiative

3. Omit entries without drivers for analysis

State	Driver
CT	Executive
СТ	Regulatory

Most states took equity action through PUC Activity

- PUC activity consists of a notice/scoping, order, proposed order, directive, or petition undertaken by a public utility commission.
- PUC activity may be generated in response to executive orders or enacted bills.



Most outcomes did not have corresponding metrics

